

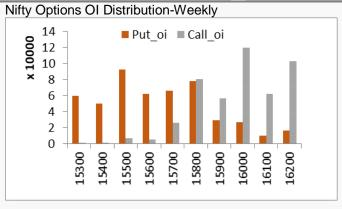
Daily Derivative Report

15TH JUN 2022

Nifty Futures	View
Nifty Active Futures	15737.00
Nifty Active Futures OI	1,07,24,850
Change in OI	-240100
Premium / Discount	5.00
Inference	Long Unwinding

Volatility						
India VIX Index	21.89					
Nifty ATM Call IV	27.15					
Nifty ATM Put IV	26.66					
PCR Index Options	0.73					
PCR F&O Total	0.75					

Bank Nifty Future View							
BankNifty Active Futures	33377.00						
BankNifty Active Futures OI	27,19,825						
Change in OI	1243840						
Premium / Discount	66.00						
Inference	Long Unwinding						



HIGHLIGHTS:

Nifty futures closed at 15737 on a negative note with 2.19% decrease in the open interest indicating Long Unwinding.

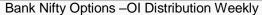
Nifty Futures closed at a premium of 5 points compared to the previous day discount of 8 points.

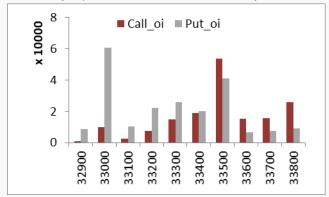
BankNifty closed at 33377 on negative note with 4.11% decrease in open interest indicating Long Unwinding.

BankNifty Futures closed at a premium of 66 points compared to the previous day premium of 26 points.

FII's were **Sellers** in **Index Futures** to the tune of **342** crores and were **Buyers** in **Index Options** to the tune of **1519** crores, **Sellers** in the Stock Futures to the tune of **226** crores. **Net Buyers** in the derivative segment to the tune of **941** crores.

India VIX index is at 21.89 v/s 22.36. Nifty ATM call option IV is currently 27.15 whereas Nifty ATM Put option IV is quoting at 26.66





Index options PCR is at 0.73 v/s 0.70&F&O Total PCR is at 0.75

Nifty Put options OI distribution shows that 15500 has highest OI concentration followed by 15800 & 15700 which may act as support for current expiry.

Nifty Call strike 16000 followed by 16200 witnessed significant OI concentration and may act as resistance for current expiry.

BankNifty Put options OI distribution shows that 33000 has highest OI concentration followed 33500 which may act as support for current expiry.

BankNifty Call strike 33500 followed by 33800 witnessed significant OI concentration and may act as resistance for current expiry.

SECURITIES IN BAN PERIOD: DELTACORP, IBULHSGFIN & RBLBANK

Stock Futures - Long Build

Symbol	Fut Price	% Chg	Open Interest	% Chg
VOLTAS	977.15	0.55%	3998500.00	28.10%
GSPL	233.30	0.80%	2944400.00	9.29%
COROMANDEL	932.55	1.98%	1891875.00	3.37%
TATASTEEL	946.80	0.33%	27333875.00	2.46%

Stock Futures - Short Build Up

Symbol	Fut Price	% Chg	Open Interest	% Chg
CROMPTON	318.25	-2.91%	3771200.00	16.88%
BAJAJ-AUTO	3514.10	-5.89%	3071000.00	16.03%
IBULHSGFIN	101.65	-3.51%	42207000.00	9.73%
HONAUT	32876.00	-1.06%	14205.00	8.48%



Nifty 50 Open Interest (OI) Dashboard

HIGHES	ST OPEN INTER	REST IN NIFT	Y 50 - STO	CKS CE & PE	<u>.</u>
NIFTY 50	CE STRIKE	CE OI	СМР	PE Strike	PE OI
ADANIPORTS	800	1563750	704.75	700	1185000
APOLLOHOSP	4000	192000	3701.1	3000	85125
ASIANPAINT	3000	998550	2644	2500	215100
AXISBANK	700	4939200	650.9	650	1179600
BAJAJ-AUTO	4000	574750	3693.95	3500	241250
BAJAJFINSV	13000	164850	11356	11000	49500
BAJFINANCE	6000	608625	5383.75	5000	208375
BHARTIARTL	700	3371550	683.4	700	1048800
BPCL	340	2208600	314.5	300	900000
BRITANNIA	3600	80600	3385.05	3000	40600
CIPLA	1000	1033500	968.05	960	255450
COALINDIA	210	8954400	192.2	180	3305400
DIVISLAB	4000	325100	3525	3000	131400
DRREDDY	4500	155750	4312.7	4000	79750
EICHERMOT	2900	155050	2720.35	2700	105000
GRASIM	1500	699675	1309	1200	238925
HCLTECH	1100	1533000	995.5	1000	413000
HDFC	2300	943500	2112.05	2100	389400
HDFCBANK	1400	5047900	1314	1400	1758900
HDFCLIFE	620	1450900	572.9	570	331100
HEROMOTOCO	2700	311700	2554.05	2300	1338000
HINDALCO	420	5725450	358.5	400	889025
HINDUNILVR	2400	995100	2173.9	2200	331200
ICICIBANK	770	3729000	684.95	680	1695375
INDUSINDBK	940	919800	845.4	900	874800

HIGHE	ST OPEN INTE	REST IN NIF	TY 50 - STC	CKS CE & P	<u>E</u>
NIFTY 50	CE STRIKE	CE OI	СМР	PE Strike	PE OI
INFY	1600	3115200	1440.95	1400	949800
ITC	300	14688000	266	250	4198400
JSWSTEEL	600	1121850	563.45	500	854550
KOTAKBANK	1900	1110400	1742	1700	438400
LT	1660	2098175	1543	1500	395025
M&M	1050	1769600	1018.95	1000	1270500
MARUTI	8000	293600	7802.75	7000	151000
NESTLEIND	18000	15475	16874.95	16000	7275
NTPC	160	22971000	152.1	150	2034900
ONGC	165	27169450	156	160	4285050
POWERGRID	240	6324938	223.75	250	6010291
RELIANCE	2800	4002250	2627.75	2500	1524000
SBILIFE	1160	1003500	1133.05	1100	244500
SBIN	500	8130000	448	460	3439500
SHREECEM	22000	21325	19152	19000	6700
SUNPHARMA	900	1499400	825.2	800	754600
TATACONSUM	770	524475	736.9	700	208575
TATAMOTORS	450	8397525	404.7	400	4541475
TATASTEEL	1100	5275100	997.05	900	1532975
TCS	3500	740400	3215	3200	285150
TECHM	1200	1867800	1032.5	1000	501600
TITAN	2300	720375	2104	2000	1489875
ULTRACEMCO	6000	463300	5430	5000	92100
UPL	800	1261000	717.5	700	577200
WIPRO	500	3868800	446	400	1512800

Participant wise Change in Open Interest for Today.

	INDEX I	FUTURE	STOCK FUTURE		INDEX CALLS		INDEX PUTS	
	LONG	SHORT	LONG	SHORT	LONG	SHORT	LONG	SHORT
FII	-1673	2719	6941	9162	9746	24712	36472	371
DII	1419	-5592	-939	7189	0	0	10	0
PRO	-1731	1905	5285	3378	-29835	4176	24892	32501
CLIENT	-3705	-4722	2871	-5571	255455	206478	192161	220663
TOTAL	-5690	-5690	14158	14158	235366	235366	253535	253535

TODAY FII

Sold 4,392 Lots of Index Future, Sold 14,966 Lots of Index Calls, Bought 36,101 Lots of Index Puts, Sold 2,221 Lots of Stock Future.



Disclosures:

The following Disclosures are being made in compliance with the SEBI Research Analyst Regulations 2014 (herein after referred to as the Regulations).

- 1. Axis Securities Ltd. (ASL) is a SEBI Registered Research Analyst having registration no. INH000000297. ASL, the Research Entity (RE) as defined in the Regulations, is engaged in the business of providing Stock broking services, Depository participant services & distribution of various financial products. ASL is a subsidiary company of Axis Bank Ltd. Axis Bank Ltd. is a listed public company and one of India's largest private sector bank and has its various subsidiaries engaged in businesses of Asset management, NBFC, Merchant Banking, Trusteeship, Venture Capital, Stock Broking, the details in respect of which are available on www.axisbank.com.
- 2. ASL is registered with the Securities & Exchange Board of India (SEBI) for its stock broking & Depository participant business activities and with the Association of Mutual Funds of India (AMFI) for distribution of financial products and also registered with IRDA as a corporate agent for insurance business activity.
- 3. ASL has no material adverse disciplinary history as on the date of publication of this report.
- 4. I/We, authors (Research team) and the name/s subscribed to this report, hereby certify that all of the views expressed in this research report accurately reflect my/our views about the subject issuer(s) or securities. I/We (Research Analyst) also certify that no part of my/our compensation was, is, or will be directly or indirectly related to the specific recommendation(s) or view(s) in this report. I/we or my/our relative or ASL or its Associate does not have any financial interest in the subject company. Also I/we or my/our relative or ASL or its Associates may have beneficial ownership of 1% or more in the subject company at the end of the month immediately preceding the date of publication of the Research Report. Since associates of ASL are engaged in various financial service businesses, they might have financial interests or beneficial ownership in various companies including the subject company/companies mentioned in this report. I/we or my/our relative or ASL or its associate does not have any material conflict of interest. I/we have not served as director / officer, etc. in the subject company in the last 12-month period.

Research Team

Sr. No	Name	Designation	E-mail
1	Rajesh Palviya	Technical & Derivative Analyst - (Head)	rajesh.palviya@axissecurities.in
2	Rahil Vora	Derivative Analyst	rahil.vora@axissecurities.in
3	Hemang.Gor	Derivative Analyst	hemang.gor@axissecurities.in

- 5. ASL or its Associates has not received any compensation from the subject company in the past twelve months. I/We or ASL or its Associate has not been engaged in market making activity for the subject company.
- 6. In the last 12-month period ending on the last day of the month immediately preceding the date of publication of this research report, ASL or any of its associates may have:
 - i. Received compensation for investment banking, merchant banking or stock broking services or for any other services from the subject company of this research report and / or;
 - ii. Managed or co-managed public offering of the securities from the subject company of this research report and / or;
 - iii. Received compensation for products or services other than investment banking, merchant banking or stock broking services from the subject company of this research report;

ASL or any of its associates have not received compensation or other benefits from the subject company of this research report or any other third-party in connection with this report.

Term& Conditions:

This report has been prepared by ASL and is meant for sole use by the recipient and not for circulation. The report and information contained herein is strictly confidential and may not be altered in any way, transmitted to, copied or distributed, in part or in whole, to any other person or to the media or reproduced in any form, without prior written consent of ASL. The report is based on the facts, figures and information that are considered true, correct, reliable and accurate. The intent of this report is not recommendatory in nature. The information is obtained from publicly available media or other sources believed to be reliable. Such information has not been independently verified and no guaranty, representation of warranty, express or implied, is made as to its accuracy, completeness or correctness. All such information and opinions are subject to change without notice. The report is prepared solely for informational purpose and does not constitute an offer document or solicitation of offer to buy or sell or subscribe for securities or other financial instruments for the clients. Though disseminated to all the customers simultaneously, not all customers may receive this report at the same time. ASL will not treat recipients as customers by virtue of their receiving this report.







Disclaimer:

Nothing in this report constitutes investment, legal, accounting and tax advice or a representation that any investment or strategy is suitable or appropriate to the recipient's specific circumstances. The securities and strategies discussed and opinions expressed, if any, in this report may not be suitable for all investors, who must make their own investment decisions, based on their own investment objectives, financial positions and needs of specific recipient.

This report may not be taken in substitution for the exercise of independent judgment by any recipient. Each recipient of this report should make such investigations as it deems necessary to arrive at an independent evaluation of an investment in the securities of companies referred to in this report (including the merits and risks involved), and should consult its own advisors to determine the merits and risks of such an investment. Certain transactions, including those involving futures, options and other derivatives as well as non-investment grade securities involve substantial risk and are not suitable for all investors. ASL, its directors, analysts or employees do not take any responsibility, financial or otherwise, of the losses or the damages sustained due to the investments made or any action taken on basis of this report, including but not restricted to, fluctuation in the prices of shares and bonds, changes in the currency rates, diminution in the NAVs, reduction in the dividend or income, etc. Past performance is not necessarily a guide to future performance. Investors are advised to see Risk Disclosure Document to understand the risks associated before investing in the securities markets. Actual results may differ materially from those set forth in projections. Forward-looking statements are not predictions and may be subject to change without notice.

ASL and its affiliated companies, their directors and employees may; (a) from time to time, have long or short position(s) in, and buy or sell the securities of the company(ies) mentioned herein or (b) be engaged in any other transaction involving such securities or earn brokerage or other compensation or act as a market maker in the financial instruments of the company(ies) discussed herein or act as an advisor or investment banker, lender/borrower to such company(ies) or may have any other potential conflict of interests with respect to any recommendation and other related information and opinions. Each of these entities functions as a separate, distinct and independent of each other. The recipient should take this into account before interpreting this document.

ASL and / or its affiliates do and seek to do business including investment banking with companies covered in its research reports. As a result, the recipients of this report should be aware that ASL may have a potential conflict of interest that may affect the objectivity of this report. Compensation of Research Analysts is not based on any specific merchant banking, investment banking or brokerage service transactions. ASL may have issued other reports that are inconsistent with and reach different conclusion from the information presented in this report.

Neither this report nor any copy of it may be taken or transmitted into the United State (to U.S. Persons), Canada, or Japan or distributed, directly or indirectly, in the United States or Canada or distributed or redistributed in Japan or to any resident thereof. If this report is inadvertently sent or has reached any individual in such country, especially, USA, the same may be ignored and brought to the attention of the sender. This report is not directed or intended for distribution to, or use by, any person or entity who is a citizen or resident of or located in any locality, state, country or other jurisdiction, where such distribution, publication, availability or use would be contrary to law, regulation or which would subject ASL to any registration or licensing requirement within such jurisdiction. The securities described herein may or may not be eligible for sale in all jurisdictions or to certain category of investors.

The Disclosures of Interest Statement incorporated in this document is provided solely to enhance the transparency and should not be treated as endorsement of the views expressed in the report. The Company reserves the right to make modifications and alternations to this document as may be required from time to time without any prior notice. The views expressed are those of the analyst(s) and the Company may or may not subscribe to all the views expressed therein.

Copyright in this document vests with Axis Securities Limited.

Axis Securities Limited, SEBI Single Reg. No.- NSE, BSE & MSEI – INZ000161633, ARN No. 64610, CDSL-IN-DP-CDSL-693-2013, SEBI-Research Analyst Reg. No. INH 000000297, SEBI Portfolio Manager Reg. No.- INP000000654, Main/Dealing off.- Unit No. 2, Phoenix Market City, 15, LBS Road, Near Kamani Junction, Kurla (west), Mumbai-400070, Tel No. – 022 40508080 / 022 61480808, Reg. off.- Axis House, 8th Floor, Wadia International Centre, PandurangBudhkar Marg, Worli, Mumbai – 400 025.Compliance Officer: AnandShaha, E-Mail ID: compliance.officer@axisdirect.in,Tel No: 022-42671582.



